California's New Car Dealers Are Driving the California Economy

ANNUAL CONTRIBUTIONS OF CALIFONRIA NEW CAR DEALERS

Total sales	\$123.06 billion
Average sales per dealership	\$90.17 million
Percent of total statewide sales tax collected	13%
Number of new car dealerships	1,366

DEALERS PROVIDE JOBS IN CALIFORNIA

Total payroll for all dealerships	\$8.56 billion
Total number of new car dealership employees in California	140,596

DEALERS PLAY AN IMPORTANT ROLE IN THE STATE AS

Total taxes collected or paid	\$9.38 billion
Total spent for products and services form other California businesses	\$2.74 billion
Donations to charitable and civic organizations	\$49.28 million

New vehicles sold*	2,047,632
Used retail vehicles sold	825,825
Total new and used vehicles sold	2,873,457

economy. It includes estimates of employment, personal income, and tax collections generated by California new car dealers. Also included is a review of dealership financial statistics and operations. This report was prepared by Auto Outlook, Inc., an independent automotive market analysis firm, and was sponsored by the California New Car Dealers government sources.



CALIFORNIA NEW CAR DEALERS ASSOCIATION







THE CONTRIBUTIONS OF CALIFORNIA'S FRANCHISED NEW CAR DEALERS

2018 Economic Impact Report











LOCAL BUSINESS AND CIVIC LEADERS

Total taxes collected or paid	\$9.38 billion
Total spent for products and services form other California businesses	\$2.74 billion
Donations to charitable and civic organizations	\$49.28 million

2017 VEHICLE SALES

New vehicles sold*	2,047,632
Used retail vehicles sold	825,825
Total new and used vehicles sold	2,873,457



This report provides an in-depth analysis of the economic impact of California new car and truck dealers on the State's Association. The report was compiled based on data collected from new car dealerships throughout the state, as well as





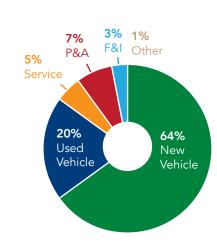






2017 DEALERSHIP SALES

Total Dealership Sales	\$90.17 million	\$123.06 billion
Other	\$.67 million	\$.91 billion
Finanace and Insurance Department	\$2.93 million	\$3.99 billion
Parts and Accessories Department	\$6.09 million	\$8.31 billion
Service Department	\$4.43 million	\$6.04 billion
Used Vehicle Department	\$17.95 million	\$24.50 billion
New Vehicle Department	\$58.10 million	\$79.31 billion
	AVERAGE DEALERSHIP	INDUSTRY TOTAL





RETAIL VEHICLE SALES

(SUMMARY FOR AVERAGE DEALERSHIP)

	UNITS SOLD	\$ PER UNIT	TOTAL
New Vehicles	1,582	\$36,726	\$58.10 million
Used Vehicles	605	\$17,310	\$10.47 million



EMPLOYMENT AND PAYROLL

	AVERAGE DEALERSHPIP	INDUSTRY TOTAL
Full time employees	97	132,405
Part time employees	6	8,190
Total Employees	103	140,595
Annual Payroll	\$6.270 million	\$8.56 billion
Percentage of dealerships that provide access to health insurance for employees	96%	96%
Workers' compensation premiums per employee	\$1,780	
Workers' compensation premiums paid	\$172,660	\$235.68 million



TAXES

	AVERAGE DEALERSHIP	INDUSTRY TOTAL
State Sales Tax	\$5.24 million	\$7.15 billion
Federal Payroll Taxes	\$1.63 million	\$2.22 billion
State Payroll Taxes	\$357,000	\$487.31 million
Real Estate Taxes	\$154,000	\$210.21 million
Other State and Local Taxes	\$98,000	\$133.78 million
Total Taxes Collected or Paid	\$7.48 million	\$10.20 billion

Average sales tax and VLF generated on the sale of a new vehicle in Los Angeles: \$3,362.23



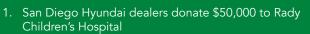
CHARITABLE GIVING

In 2017, California new car dealers made over \$49 million in donations to charitable and civic organizations.







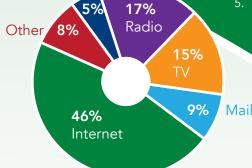


- 2. Harper Motors awards District 26 Little League with
- 3. Shingle Springs Subaru supports its local veterans
- 4. Niello Company Drive To Give Holiday Program benefiting the Salvation Army
- 5. Elk Grove Auto Mall awards couple with \$25,000 for the American Hero Wedding









Paper

ADVERTISING

In 2017, franchised new car dealers in California collectively spent over \$1.2 billion on advertising.